



# Uniform Guidelines 2020-2022

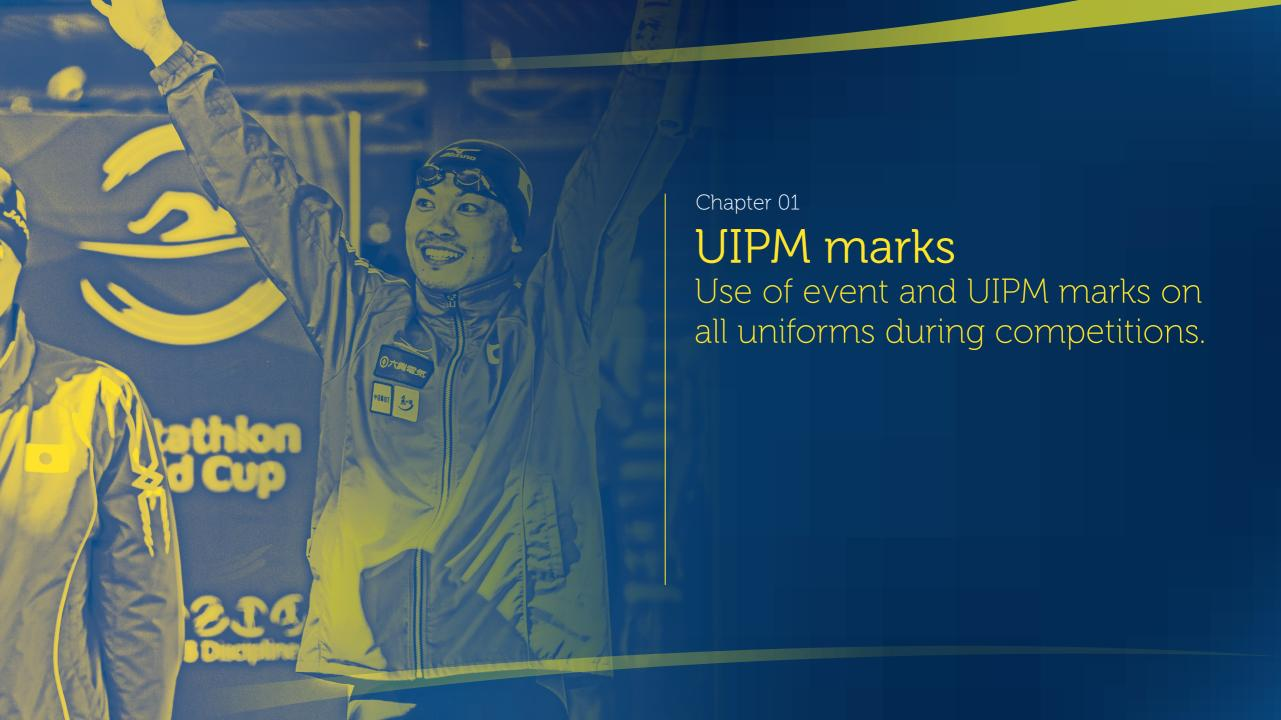
#### INTRODUCTION

This manual is designed to ensure that all uniforms and apparel worn by athletes during major UIPM competitions (Pentathlon World Cups & Finals, all World Championships) comply with UIPM branding guidelines.

UIPM reserves the right to remove or hide from the uniforms any logo or slogan that contravenes these rules.

All athletes are prohibited from displaying the logo of another international body. Where this is present, athletes need to cover the logo except in the case of a homologation logo.






#### LOGO PATCH

The logo patch must not be modified and has to be kept devoid of any effect or gradient in order to be fully reproduced with embroidery or digital printing.


The logo patch on uniforms is made of 2 colours.



#### LOGO PATCH

Note: the above dimension's scale is relative to the logo size hint. Additional solutions are subject to UIPM approval.

For any questions regarding printing colors, please contact: marketing@pentathlon.org



#### **UIPM BLUE**

Process Color CMYK (Primary reference)

C 100 | M 78 | Y 24 | K 5

PMS - Pantone Matching System

Pantone **541 C** 

RGB

R 44 | G 69 | B 121

#### **UIPM YELLOW**

Process Color CMYK (Primary reference)

C0|M7|Y90|K0

PMS - Pantone Matching System

Pantone 107 C

RGB


R **251** | G **226** | B **56** 

#### SIZE AND CLEAR SPACE

Clear space around the UIPM logo is defined by 25% of the entire symbol eight (A) and is applied proportionally to the size of the logo.

In order to make sure the integrity of UIPM logo is maintained, the following guidelines must be respected.

All exceptional cases for special applications not included in the guidelines must be submitted and approved by UIPM.



#### PRINTING AND EMBROIDERY TECHNIQUES

Please make sure that your jersey manufacturer/supplier carefully reads these notes:

#### Screen printing

In screen printing the logo is printed onto fabric through a stencil held in place by a screen.

#### **Direct to Garment**

It's essentially ink-jet printing for fabric. The logo is printed directly on the product. This state of the art process allows for millions of colours and shades to be applied on the item.

#### **Embroidery**

Embroidery is the process of sewing a digitised design onto garments.

#### **Heat Transfer**

The material is cut and heat pressed onto the garment.



# Pentathlon Swimming

**During Pentathlon Swimming** event, athletes must wear their NF uniform.





# Biathle/Triathle

UIPM homologation patch attached on one of the strap zones.



### Fencing UIPM logo on the non-fencing arm







# Riding UIPM logo at top of the right arm



### Laser Run

UIPM logo on the right shoulder and UIPM homologation logo proof sticker on the frame of the pistol -or- body of the laser container.









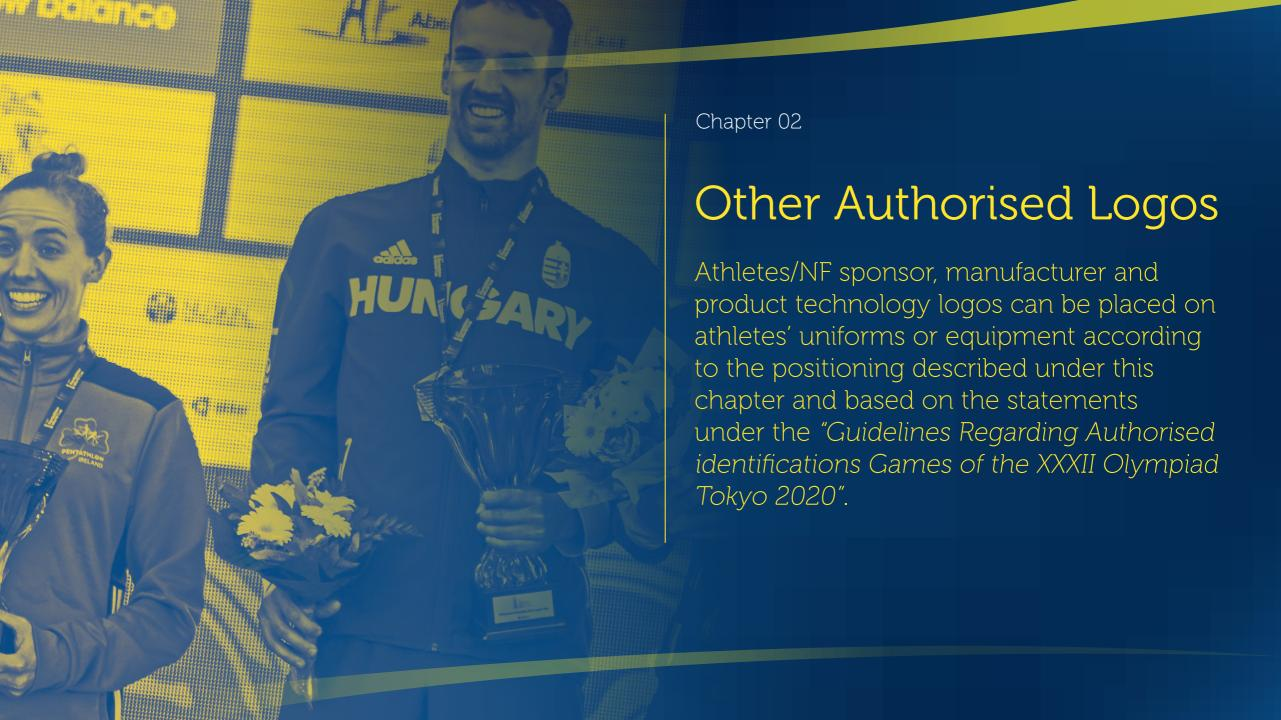
A UIPM Sticker is required for all existing pistols. If already bought, it is necessary to ask the provider for a UIPM sticker.





UIPM logo on the right shoulder





### Application of Guidelines regarding Authorised Identifications for Sponsors (including National supports), Manufacturer & Product Technology

#### **Clothing Items:**

One or more Identifications of the Sponsors (including National supports), Manufacturer and/or Product Technology inside the appropriate clothing item areas presented below will be permitted, to a maximum total size per areas of 50 cm<sup>2</sup> (this does not include the UIPM logo).

All athletes are prohibited from showing the logo of another international body. Where this is present, athletes need to cover the logo except in the case of a homologation logo.

#### **Sport Equipments:**

One Identification of the Sponsor per item will be permitted according to the dimensions presented below.

Pentathlon Swimming

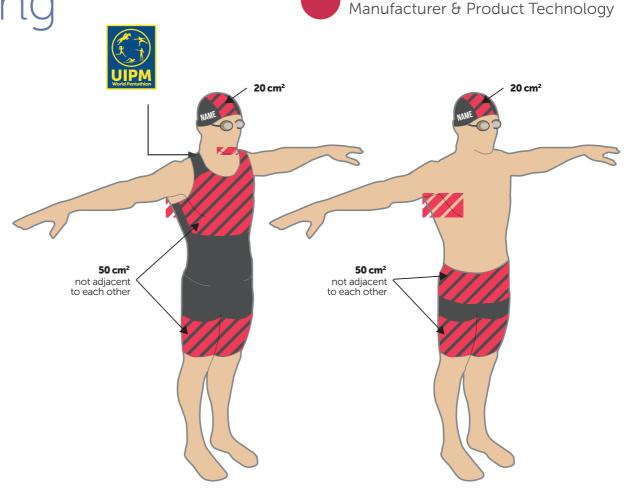
#### Clothing Items:

- PENTASUIT
- ROBE
- ONE-PIECE PENTASUIT

Where one-piece body suits are used in competition, identification of the Sponsor, Manufacturer & Product Technology (to a max size of 50 cm<sup>2</sup>) shall be permitted above the waist and below the waist, in accordance with the maximum size noted above, however these identifications shall not be placed immediately adjacent to each other.

#### Sport Equipments:

 SWIM CAP Maximum size of 20 cm<sup>2</sup>



Source: based on "Guidelines Regarding Authorised Identifications Games of the XXXII Olympiad Tokyo 2020"

Authorised Identification area of the Sponsor,

### Biathle/Triathle

#### Clothing Items:

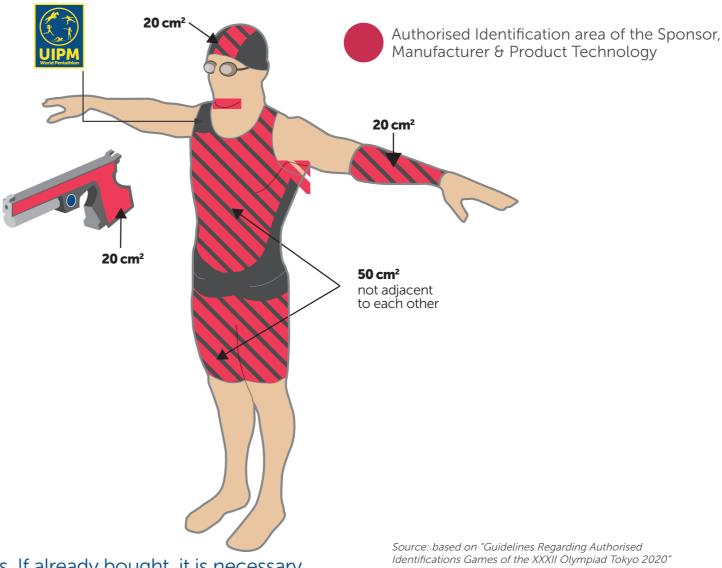
#### ONE-PIECE PENTASUIT

Where one-piece body suits are used in competition, identification of the Sponsor, Manufacturer & Product Technology (to a max size of 50 cm<sup>2</sup>) shall be permitted above the waist and below the waist, in accordance with the maximum size noted above, however these identifications shall not be placed immediately adjacent to each other.

#### Sport Equipments:

- SWIM CAP Maximum size of 20 cm<sup>2</sup>.
- SWIM SLEEVE Maximum size of 20 cm<sup>2</sup>.
- LASER PISTOL

Maximum size of 20 cm<sup>2</sup> on both sides A UIPM Sticker is required for all existing pistols. If already bought, it is necessary to ask the provider for a UIPM sticker



# Fencing

#### Clothing Items:

FENCING JACKET

Identification of the Sponsor, Manufacturer & Product Technology (to an overall maximum space of 50 cm<sup>2</sup> for the 2 sides) shall be permitted on the authorised area.

FENCING PANTS

Identification of the Sponsor, Manufacturer & Product Technology (to an overall maximum space of 50 cm<sup>2</sup> for the 2 sides) shall be permitted on the authorised area.

#### Sport Equipments:

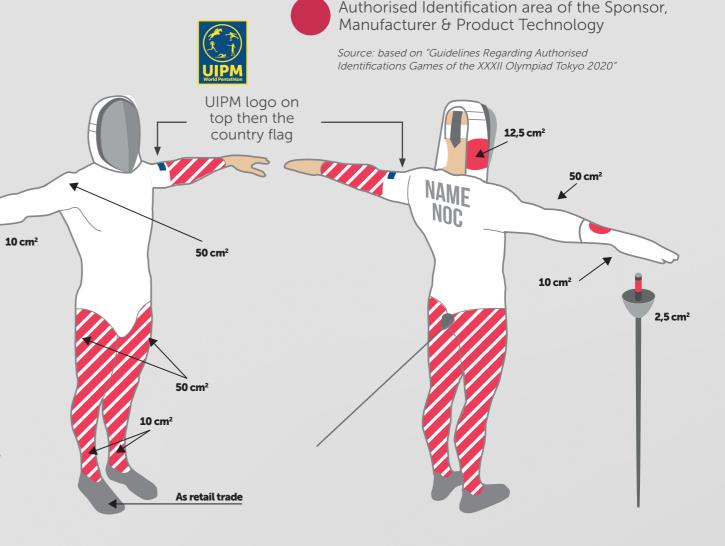
• FENCING ÉPÉE Maximum size of 2.5 cm<sup>2</sup>.

FENCING MASK

The mask can be covered by a national flag or colours that identify the nationality of the athlete. Maximum size of 12.5 cm<sup>2</sup>.

 FENCING GLOVE Maximum size of 10 cm<sup>2</sup>.

 FENCING SOCKS Maximum size of 10 cm<sup>2</sup>.



# Riding

#### Clothing Items:

RIDING JACKET

Identification of the Sponsor, Manufacturer & Product Technology (to an overall maximum space of 50 cm<sup>2</sup> for the 2 sides) shall be permitted on the authorised area.

RIDING BREECHES

Identification of the Sponsor, Manufacturer & Product Technology (to an overall maximum space of 50 cm<sup>2</sup> for the 2 sides) shall be permitted on the authorised area.

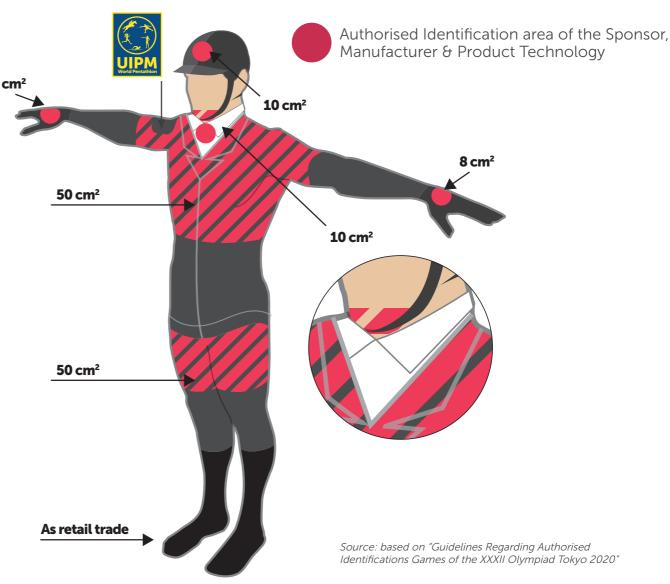
#### Sport Equipments:

SADDLE

Not greater than 10% of the surface area of the item, to a maximum size of 60 cm<sup>2</sup>.

 RIDING HELMET & PROTECTIVE HEADGEAR To a maximum size of 10 cm<sup>2</sup> and placed in the front, in the middle and on top of the visor.

For army uniform; UIPM logo is not needed.



### Laser Run

#### Clothing Items:

#### SHIRT/JACKET

Identification of the Sponsor, Manufacturer & Product Technology (to an overall maximum space of 50 cm<sup>2</sup> for the 2 sides) shall be permitted on the authorised area.

#### TROUSERS/SHORTS

Identification of the Sponsor, Manufacturer & Product Technology (to an overall maximum space of 50 cm<sup>2</sup> for the 2 sides) shall be permitted on the authorised area.

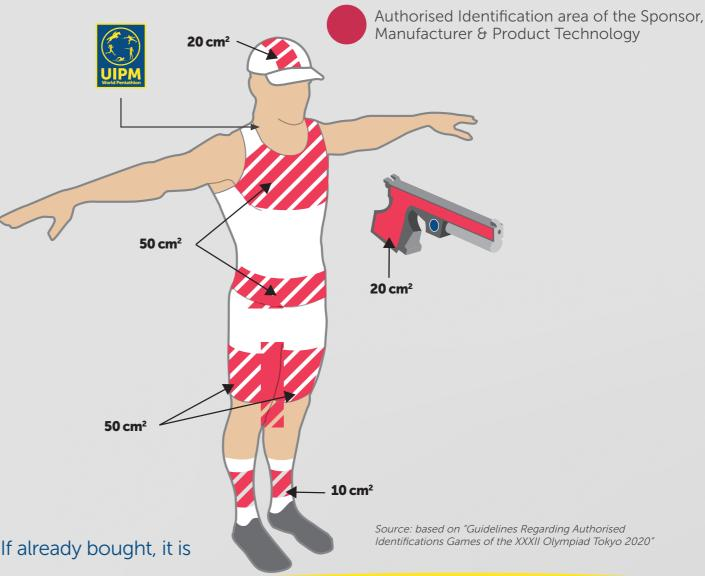
#### TRACKSUIT

Identification of the Sponsor, Manufacturer & Product Technology (to an overall maximum space of 50 cm<sup>2</sup> for the 2 sides) shall be permitted on the authorised area.

#### Sport Equipments:

#### LASER PISTOL

Maximum size of 20 cm<sup>2</sup> on both sides. A UIPM Sticker is required for all existing pistols. If already bought, it is necessary to ask the provider for a UIPM sticker.



# Ceremony Uniform

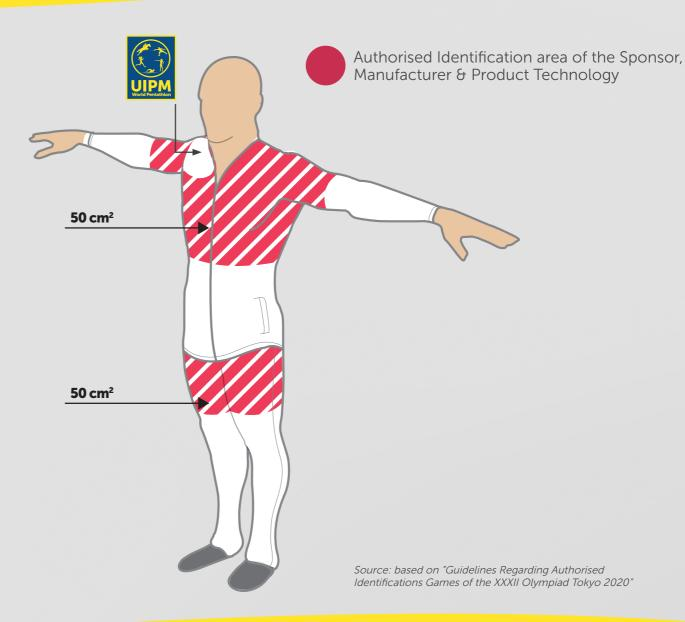
#### Clothing Items:

#### CEREMONY JACKET

Identification of the Sponsor, Manufacturer & Product Technology (to an overall maximum space of 50cm<sup>2</sup> for the 2 sides) shall be permitted on the authorised area.

#### CEREMONY TROUSER

Identification of the Sponsor, Manufacturer & Product Technology (to an overall maximum space of 50cm<sup>2</sup> for the 2 sides) shall be permitted on the authorised area.



### Application of Guidelines regarding Authorised Identifications for Sponsors, Manufacturer & Product Technology

#### **ACCESSORIES /FOOTWEAR**

One Identification of the the Sponsor, Manufacturer & Product Technology per item will be permitted, according to the following dimensions:

**TIE/SCARVES** to a maximum size of 6 cm<sup>2</sup>.

**ARMBAND** to a maximum size of 6 cm<sup>2</sup>.

**SPURS** to a maximum size of 6 cm<sup>2</sup>.

**RIDING CROP** to a maximum size of 6 cm<sup>2</sup>.

**GLOVES** maximum size of 8 cm<sup>2</sup>.

**SOCKS** maximum size of 10 cm<sup>2</sup>.

**TOWEL** maximum size of 50 cm<sup>2</sup>.

**EYEWEAR** as generally used on products sold through the retail trade.

**BAG** not greater than 10% of the surface area of the item, to a maximum size of 60 cm<sup>2</sup>.

**SHOES** as generally used on products sold through the retail trade.

To be applied only for UIPM major events: UIPM Pentathlon World Cups, Final and World Championships and all Catogory A event





Stade Louis II – Entrée C 19 avenue des Castelans MC-98000 Monaco

Alexandre MAURAN marketing@pentathlon.org uipmworld.org